



# **PRODUCT DATA**

### Flanged Hex Head Self Drilling Screw

Hex

- Extended drill point and fine pitch (24 TPI) thread allows self-drilling in metal up to 12mm in thickness
- · No pre-drilling required
- Corrosion performance to Class 4 as per AS3566.2
- · Hexagon Head Series

#### **Applications**

- · Fixing metal to metal
- Thick steel purlins and hot rolled steel

# s500 Extended Drill Point

Material 102

SAE1022

Finish



CLASS 4 / AS3566.2





Used in plumbing, steel fabrication and Heating Ventilation, and Air-Conditioning (HVAC) Systems.

\*General purpose metal to metal fixing up to 12mm total thickness.

Mechanical Properties	Gauge 12	Gauge 14		
	Characteristic*	Characteristic*		
Tensile Strength (N)	15,030	25,165		
Shear Strength (N)	8,100	13,181		
Torsional Strength (Nm)	11.3	16.9		

Ultimate Pullout Strength (N)									
Base Plate	Gau	ge 12	Gauge 14						
Hot Rolled Steel (HRS)	Mean <sup>^</sup> (N)	Characteristic* (N)	Mean <sup>^</sup> (N)	Characteristic* (N)					
3.0mm HRS	6,850	4,100	8,646	5,157					
6.0mm HRS	13,195	8,350	16,510	10,428					
8.0mm HRS	15,030	8,350	25,165	21,968					
12.0mm HRS	15.030	8,350	25,165	21,968					

<sup>\*</sup> Characteristic Strength - is the 5% fractile strength which has a 95% probability of being exceeded at a confidence level of 90%.

Page 1 of 2

Disclaimer: While every reasonable effort has been made to ensure that this document is correct at the time of printing. Hobson Engineering, its agencies and employees, disclaim any and all liability to any person in respect of anything of the consequences of anything done or omitted to be done in reliance upon the whole or any part of this document.



<sup>^</sup>Mean Ultimate Strength - is the average ultimate strength of samples tested.





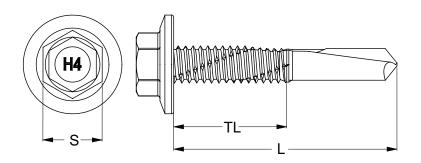
## **PRODUCT DATA**

### Flanged Hex Head Self Drilling Screw



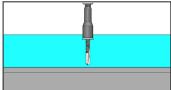
Hex

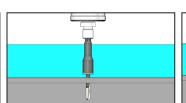
Part	QFIND	Gauge	TPI	Length (L)	Thread Length (TL)	Bit Driver (S)	Pack
				(mm)	(mm)	(mm)	Qty
T9P54FH1224032	Q480	12	24	32	17	5/16	1000
T9P54FH1224050	Q482	12	24	50	35	5/16	1000
T9P54FH1224065	Q484	12	24	65	50	5/16	500
T9P54FH1224085	Q487	12	24	85	70	5/16	500
T9P54FH1424038	Q739	14	24	38	21	3/8	1000

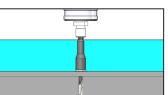


### Installation









Use a 5/16 Hobson Hex Nut Setter:

Gauge 12 TXDDPNSS31045 - 45mm
TXDDPNSS31065 - 65mm

TXDDPNSS31000 - 100mm

TXDDPNSS31150 - 150mm

Use a 3/8 Hobson Hex Nut Setter:

► Gauge 14 TXDDPNSS37045 - 45mm TXDDPNSS37065 - 65mm

### **Installation Guides**

- **1.** Use a cordless screw driver set between 2,200-3,000 RPM. Fit the Hex Nut Setter over the screw and place at the fastening position.
- 2. Apply consistently firm pressure to the screw driver while the screw is drilling.
- 3. Care should be taken not to overtighten as sealing washer damage could result.

Page 2 of 2

Disclaimer: While every reasonable effort has been made to ensure that this document is correct at the time of printing. Hobson Engineering, its agencies and employees, disclaim any and all liability to any person in respect of anything of the consequences of anything done or omitted to be done in reliance upon the whole or any part of this document.

