PRODUCT DATA





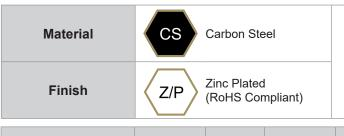


Pantha Plug® Nylon and Metal

The Pantha Plug® is a self-drilling; light duty anchor for plasterboard. It offers fast and easy installation and can also be removed quickly when required. Accomodates screws of many lengths.

Applications	Trades
 Wall mounting Electrical fittings and control boxes Light fixtures Alarm systems Brackets Kitchen fittings 	Plumbers Electricians Builders







Features

- Effective drill point for easy installation and penetration of plasterboard.
- Coarse thread profile to cut and grip plasterboard.
- Flat-low profile head allows for flush fixing.
- Phillips Drive (#2) for quick installation.

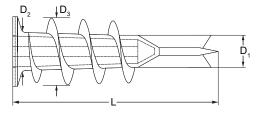
Part	QFind	Length	Diameter 1	Diameter 2	Diameter 3	Use with Screw Gauge	Phillips Drive	Pack Qty
		L (mm)	D ₁ (mm)	D ₂ (mm)	D ₃ (mm)			
MWPPM#080043	MWP128	43	6.5	7.7	11.8	8G*	#2	100

Pantha Plug® Nylon

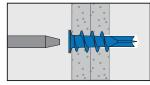
*recommended

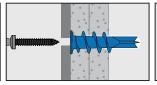
|--|

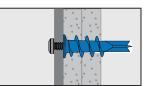
Part	QFind	Length	Diameter 1	Diameter 2	Diameter 3	Use with Screw Gauge	Phillips Drive	Pack Qty
		L (mm)	D ₁ (mm)	D ₂ (mm)	D ₃ (mm)			
MWPPP#080043	MWP129	43	6.9	8.2	14	8G*	#2	100



Installation







*recommended

Disclaimer: While every reasonable effort has been made to ensure that this document is correct at the time of printing, Hobson Engineering, its agencies and employees, disclaim any and all liability to any person in respect of anything or the consequences of anything done or omitted to be done in reliance upon the whole or any part of this document.

Bolt Tension | Anti-Vibration | Product Reliability | Traceability

